Fund Update

For the quarter ended 30 June 2025

- Aurora KiwiSaver Scheme
- Aurora Conservative Fund

This fund update was first made publicly available on: 28 July 2025

What is the purpose of this update?

This document tells you how the Aurora Conservative Fund has performed and what fees were charged. The document will help you to compare the fund with other funds. FundRock NZ Limited prepared this update in accordance with the Financial Markets Conduct Act 2013. This information is not audited and may be updated.

Description of this fund

Objective: To deliver returns exceeding the CPI by 2.5% per annum before fees and tax, over a suggested investment timeframe of 3 to 5 years.

Strategy: Diversified fund aiming to provide moderate investment returns. It invests in mostly income assets and includes some growth assets. The underlying portfolio is actively managed and includes cash, fixed interest, infrastructure, Australasian equities, and international equities. Environmental, Social and Governance (ESG) and sustainability considerations are integrated into portfolio decision-making.

Total value of the fund	\$98,943,604	
The date the fund started	20 August 2021	
Number of members in the fund	5,885	

What are the risks of investing? See note 1

Risk indicator for the Aurora Conservative Fund.

⇔ Potentially lower returns				Potentially higher returns ⇒		
1	2	3	4	5	6	7
					Hiç	gher risk ⇒

The risk indicator is rated from 1 (low) to 7 (high). The rating reflects how much the value of the fund's assets goes up and down. A higher risk generally means higher potential returns over time, but more ups and downs along the way.

To help you clarify your own attitude to risk, you can seek financial advice or work out your risk profile at https://sorted.org.nz/.

Note that even the lowest category does not mean a risk-free investment, and there are other risks that are not captured by this rating.

This risk indicator is not a guarantee of a fund's future performance. The risk indicator is based on the returns data for 5 years to 30 Jun 2025. While risk indicators are usually relatively stable, they do shift from time to time. The risk indicator will continue to be updated in future fund updates.

See the product disclosure statement (PDS) for more information about the risks associated with investing in this fund.

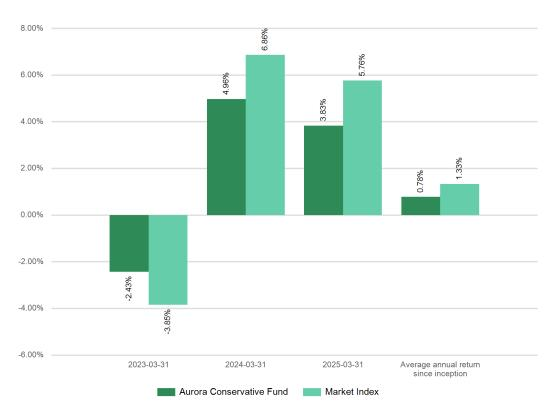
How has the fund performed?

	Past year
Annual return (after deductions for charges and tax)	5.01%
Annual return (after deductions for charges but before tax)	6.26%
Market index annual return (reflects no deduction for charges and tax)	7.42%

The market index return is a composite benchmark index returns, weighted for the fund's target asset allocation. The benchmark indices used for each asset class are defined in the Statement of Investment Policy and Objectives (SIPO)

Additional information about the market index is available on the offer register at https://disclose-register.companiesoffice.govt.nz.

Annual Return Graph See note 2



This shows the return after fund charges and tax for each year ending 31 March since the fund started. The last bar shows the average annual return since the fund started, up to 30 June 2025.

Important: This does not tell you how the fund will perform in the future.

Returns in this update are after tax at the highest prescribed investor rate (PIR) of tax for an individual New Zealand resident. Your tax may be lower.

What fees are investors charged?

Investors in the Aurora Conservative Fund are charged fund charges. In the year to 31 March 2025 these were:

	% of net asset value (inc. GST)
Total fund charges	1.23%
Which are made up of:	
Total manager and admin charges (inc. GST)	1.23%
Including:	
Manager's basic fee (inc. GST)	0.98%
Other management and administration charges	0.25%
Other charges	Dollar amount per investor
Member fee	\$36.00

[&]quot;Other management and administration charges" includes an estimate of the charges incurred in the underlying fund in which the Fund invests. The estimate incorporates information provided by the underlying fund manager as well as information sourced from the underlying fund's disclosure documents.

Investors may also be charged individual action fees for specific actions or decisions (for example, for withdrawing from or switching funds). See the PDS for the Aurora Conservative Fund on the offer register at https://disclose-register.companiesoffice.govt.nz for more information about those fees.

Example of how this applies to an investor

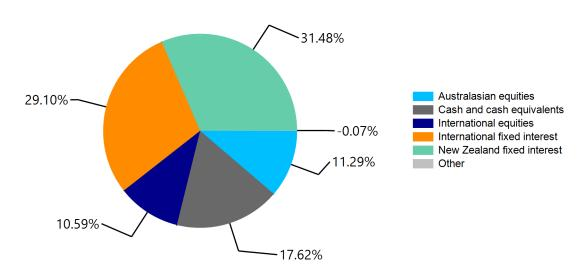
Small differences in fees and charges can have a big impact on your investment over the long term.

Anthony had \$10,000 in the fund at the start of the year and did not make any further contributions. At the end of the year, Anthony received a return after fund charges were deducted of \$626 (that is 6.26% of his initial \$10,000). Antony also paid \$36 in other charges. This gives Anthony a return after tax of \$465 for the year.

What does the fund invest in?

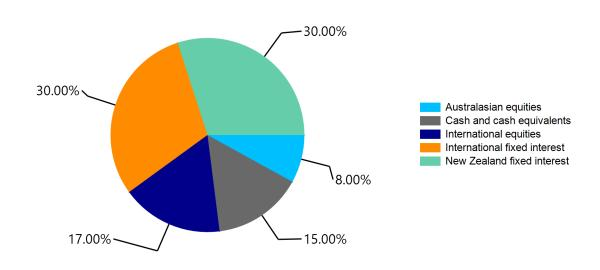
This shows the types of assets that the fund invests in.

Actual Investment Mix



Foreign currency exposure was 71.72% hedged to New Zealand dollars as at 30 June 2025 Note: "Other" includes forward currency contracts.

Target Investment Mix



[&]quot;International equities" include infrastructure-related and listed property securities (see the SIPO for more details).

Top 10 investments

	Asset Name	% of Fund net assets	Туре	Country	Credit Rating (if applicable)
1	Mercer Macquarie NZ Fixed Interest PIE	29.50%	New Zealand fixed interest	NZ	
2	Affirmative Global Impact Bond Fund - Class A	29.10%	International fixed interest	AU	
3	Mercer Macquarie NZ Cash Fund	16.57%	Cash and cash equivalents	NZ	
4	Ftgf Brandywine Global Opportunistic Equity Fund Class Lm Nz	4.87%	International equities	IE	
5	Mint Australasian Equity Fund	3.77%	Australasian equities	NZ	
6	Munro Global Growth Climate Leaders PIE Fund	3.76%	Australasian equities	NZ	
7	Kernel NZ 50 ESG Tilted Fund	3.05%	Australasian equities	NZ	
8	PCG Diversified New Zealand Private Debt Fund	1.98%	New Zealand fixed interest	NZ	
9	Cash at Bank (BNZ)	1.05%	Cash and cash equivalents	NZ	AA-
10	Merricks Capital Partners PIE Fund	0.57%	Australasian equities	NZ	

The top 10 investments make up 94.22% of the net asset value of the fund.

Key Personnel

Name	Current position	Time in current position	Previous or other current position	Time in previous or other current position
George Steele	Operations Lead	3 years 3 months	Compliance Officer	11 months
Sean Henaghan	CIO & Director, Aurora Capital	4 years 2 months	CIO & Director, Multi- Asset Group, AMP Capital	5 years
Sharon Mackay	CEO/COO, Aurora Capital	6 months	Distribution, Product & Strategy Lead, Fisher Funds	2 years 1 month
Stefan Smith	Senior Multi-Asset Investment Analyst, Aurora Capital	4 months	Financial Risk Manager, MN	3 years 3 months

Further information

You can also obtain this information, the PDS for the Aurora KiwiSaver Scheme, and some additional information from the offer register at https://disclose-register.companiesoffice.govt.nz.

Notes

- A combination of actual fund returns and market index returns have been used to determine the risk indicator as the fund has not been operating for the required five years. Market index returns have been used until 31 August 2021 and fund returns thereafter. The risk indicator may therefore provide a less reliable indicator of the fund's future volatility.
- The bar chart shows fund returns after deducting fees and tax. Tax is deduced at the highest Prescribed Investor Rate of 28%.
 However, the market index returns are shown before deducting fees and tax.