

+ INVESTMENT + PROPERTY + ACCOUNTING

TRUST MANAGEMENT PIE FUNDS **ESG INTERNATIONAL SHARE FUND**

Fund Update for the quarter ended:

31 March 2024

This fund update was first made publicly available on 29 April 2024.

What is the purpose of this update?

This document tells you how the Trust Management - ESG International Share Fund has performed and what fees were charged. The document will help you to compare the Fund with other funds. Trust Investments Management Limited prepared this update in accordance with the Financial Markets Conduct Act 2013. This information is not audited and may be updated.

Description of this fund


The Fund provides a diversified exposure to international equities (excluding Australia) that meet certain ethical investment criteria.

The investment objective of the Fund is to achieve capital growth and income similar to the MSCI World ex Australia Index (50% hedged to NZ dollars), subject to meeting certain ethical investment criteria, before taking into account fees and expenses.

Total Value of the Fund	NZ\$85,376,908	
Date the Fund started	1 April 2020	

What are the risks of investing?

Risk indicator for the Trust Management - ESG International Share Fund¹:



The risk indicator is rated from 1 (low) to 7 (high). The rating reflects how much the value of the fund's assets goes up and down (volatility). A higher risk generally means higher potential returns over time, but more ups and downs along the way.

To help you clarify your own attitude to risk, you can seek financial advice or work out your risk profile at www.sorted.org.nz.

Note that even the lowest category does not mean a risk-free investment, and there are other risks that are not captured by this rating.

This risk indicator is not a guarantee of a fund's future performance. The risk indicator is based on the returns data for the five years ended 31 March 2024¹. While risk indicators are usually relatively stable, they do shift from time to time. The risk indicator will continue to be updated in future fund updates.

See the Product Disclosure Statement (PDS) for more information about the risks associated with investing in this fund.



+ INVESTMENT + PROPERTY + ACCOUNTING

How has the Fund performed?

Returns for period ended 31 March 2024	Past Year
Annual Return (after deductions for charges and tax)	25.48%
Annual Return (after deductions for charges but before tax)	27.21%
Market index annual return (reflects no deduction for charges and tax)	28.99%

The market index annual return is based on the MSCI World ex-Australia (50% hedged to New Zealand dollars). Additional information about the market index is available on the offer register (OFR12861) at https://disclose-register.companiesoffice.govt.nz/disclose.

Annual return graph



This graph shows the return after fund charges and tax for each year ending 31 March since the fund's inception. The last bar shows the average annual return since the fund started, up to 31 March 2024.

Important: This does not tell you how the Fund will perform in future.

Returns in this update are after tax at the highest prescribed investor rate (PIR) of tax for an individual New Zealand resident. Your tax may be lower.

What fees are investors charged?

Investors in the Trust Management – ESG International Share Fund are charged fund charges. In the year to 31 March 2023 these were:

	% of net asset value
Total Fund Charges Which are made up of:	0.39%
Total management and administration charges Including:	0.39%
Manager's Basic Fee Other management and administration charges	0.30% 0.09%
Total performance-based fees	Nil

Investors are not currently charged individual action fees for specific actions or decisions (for example, for withdrawing from or switching funds). See the PDS for the Trust Management PIE Funds on the offer register (OFR12861) at https://disclose-

<u>register.companiesoffice.govt.nz/disclose</u> for more information about fees

Example of how this applies to an investor

Small differences in fees and charges can have a big impact on your investment over the long term.

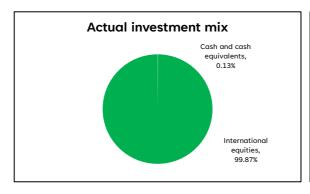
The Smith Charitable Trust had \$100,000 in the Fund at the start of the year and did not make any further contributions. At the end of the year, the Smith Charitable Trust received a return after fund charges were deducted of \$27,210 (that is 27.21% of the initial \$100,000). This gives the Smith Charitable Trust a total return after tax of \$25,480 for the year.

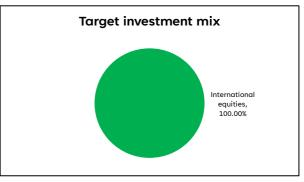


+ INVESTMENT + PROPERTY + ACCOUNTING

What does the Fund invest in?

This chart shows the types of assets that the Fund invests in:





Top 10 Investments

This table shows the top ten investments that the Fund invests in:

Asset name	% of fund net assets	Туре	Country	Credit rating
State Street Climate ESG International Equity Fund	101.28%	International equities	AU	Not applicable
Cash and Cash equivalents	0.13%	Cash and cash equivalents	NZ	Not applicable

The top 10 investments make up 101.42% of the net asset value of the Fund.

Key Personnel

	Position	Time in current position	Previous Position	Time in previous position
Halie Hartigan	Investment Manager	1 years	Manager Responsible Investments,	9 years
		9 months	ASB Group Investments	9 months
Matthew Goldsack	General Manager	4 years	Head of Investment Solutions, BT	11 years
	Investments	1 months	Funds Management	2 months
Rachael McDonald	Chief Executive	1 years	Partner, BVI, Mourant Ozannes	10 years
		7 months		0 months



+ INVESTMENT + PROPERTY + ACCOUNTING

Further Information

You can also obtain this information, the PDS for the Trust Management PIE Funds, and some additional information from the offer register (OFR12861) at https://disclose-register.companiesoffice.govt.nz/disclose.

Notes

1. As the Fund has been operating for less than five years, we have used a mix of actual and market index returns for the five-year period to 31 March 2024 to calculate the risk indicator. The risk indicator is based on the market index returns for the 1 year 0 months to 31 March 2020 when the Fund was not in existence, and then the actual returns for the 4 years 0 months to 31 March 2024. Therefore, the risk indicator may provide a less reliable indicator of the potential future volatility of the Fund.

Contact

Matthew Goldsack, General Manager

(09) 550 4040

mgoldsack@trustmanagement.co.nz

www.trustmanagement.co.nz