

# **Fund Update**

# For the quarter ended 31 March 2025

- Foundation Series Funds
- Foundation Series Balanced Fund

This fund update was first made publicly available on: 01 May 2025

### What is the purpose of this update?

This document tells you how the Foundation Series Balanced Fund has performed and what fees were charged. The document will help you to compare the fund with other funds. FundRock NZ Limited prepared this update in accordance with the Financial Markets Conduct Act 2013. This information is not audited and may be updated.

## **Description of this fund**

Objective: To perform broadly in line with the return of its investment benchmark before fees and tax over the long-term. The long-term returns from the Foundation Series Balanced Fund are likely to be lower and more stable than those of the Foundation Series Growth Fund.

Strategy: Aims for mid-range long-run returns by investing in a diversified portfolio with a balance of income and growth assets.

Total value of the fund	\$27,798,484		
The date the fund started	2 September 2020		

### What are the risks of investing? See note 1

Risk indicator for the Foundation Series Balanced Fund.

•	□ Potent	Potentially lower returns			Poten	tially highe	r returns ⇒
	1	2	3	4	5	6	7
					gher risk ⇒		

The risk indicator is rated from 1 (low) to 7 (high). The rating reflects how much the value of the fund's assets goes up and down. A higher risk generally means higher potential returns over time, but more ups and downs along the way.

To help you clarify your own attitude to risk, you can seek financial advice or work out your risk profile at <a href="https://sorted.org.nz/">https://sorted.org.nz/</a>.



Note that even the lowest category does not mean a risk-free investment, and there are other risks that are not captured by this rating.

This risk indicator is not a guarantee of a fund's future performance. The risk indicator is based on the returns data for 5 years to 31 Mar 2025. While risk indicators are usually relatively stable, they do shift from time to time. The risk indicator will continue to be updated in future fund updates.

See the product disclosure statement (PDS) for more information about the risks associated with investing in this fund.

# How has the fund performed?

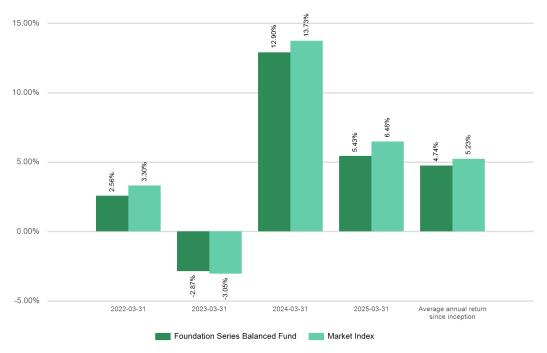
	Past year
Annual return (after deductions for charges and tax)	5.43%
Annual return (after deductions for charges but before tax)	6.42%
Market index annual return (reflects no deduction for charges and tax)	6.48%

The market index return is the weighted returns (before tax, fees, and other expenses) of the fund's various benchmark asset class indices. This has been the market index since the inception of the fund.

Additional information about the market index is available on the offer register at <a href="https://disclose-register.companiesoffice.govt.nz">https://disclose-register.companiesoffice.govt.nz</a>.



#### Annual Return Graph See note 3



This shows the return after fund charges and tax for each year ending 31 March since the fund started. The last bar shows the average annual return since the fund started, up to 31 March 2025.

Important: This does not tell you how the fund will perform in the future.

Returns in this update are after tax at the highest prescribed investor rate (PIR) of tax for an individual New Zealand resident. Your tax may be lower.

## What fees are investors charged? See note 2

Investors in the Foundation Series Balanced Fund are charged fund charges. In the year to 31 March 2024 these were:

	% of net asset value (inc. GST)
Total fund charges	0.37%
Which are made up of:	
Total manager and admin charges (inc. GST)	0.37%
Including:	
Manager's basic fee (inc. GST)	0.37%
Other management and administration charges	0.00%
Total performance-based fees	0.00%



"Manager's basic fee" includes an estimate of the charges incurred in the underlying fund in which the fund invests. The estimate incorporates information provided by the underlying fund manager as well as information sourced from the underlying fund's disclosure documents.

Investors may also be charged individual action fees for specific actions or decisions (for example, for withdrawing from or switching funds). See the PDS for the Foundation Series Balanced Fund on the offer register at <a href="https://disclose-register.companiesoffice.govt.nz">https://disclose-register.companiesoffice.govt.nz</a> for more information about those fees.

# Example of how this applies to an investor

Small differences in fees and charges can have a big impact on your investment over the long term.

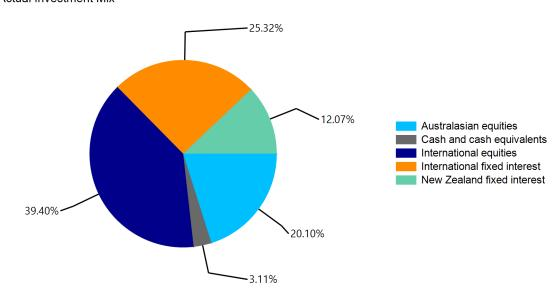
Anthony had \$10,000 in the fund at the start of the year and did not make any further contributions. At the end of the year, Anthony received a return after fund charges were deducted of \$642 (that is 6.42% of his initial \$10,000). This gives Anthony a return after tax of \$543 for the year.



# What does the fund invest in?

This shows the types of assets that the fund invests in.

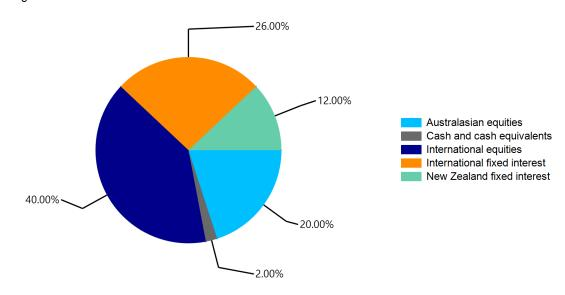
#### **Actual Investment Mix**



Foreign currency was not hedged to New Zealand dollars as at 31 March 2025

The fund has foreign currency exposure and targets currency positions being fully hedged on international fixed interest assets and 50% hedged on international equity assets.

#### Target Investment Mix





# **Top 10 investments**

	Asset Name	% of Fund net assets	Туре	Country	Credit Rating (if applicable)
1	Hunter Global Fixed Interest Fund	26.10%	International fixed interest	NZ	
2	Mercer Global Index Shares Fund	25.54%	International equities	NZ	
3	Mercer NZ Shares Passive Fund	20.17%	Australasian equities	NZ	
4	Mercer Hedged Global Index Shares Fund	13.94%	International equities	NZ	
5	Mercer Macquarie NZ Fixed Interest Fund	12.15%	New Zealand fixed interest	NZ	
6	Mercer Macquarie NZ Cash Fund	1.75%	Cash and cash equivalents	NZ	
7	Cash at Bank (BNZ)	0.35%	Cash and cash equivalents	NZ	AA-

The top 10 investments make up 100.00% of the net asset value of the fund.

# **Key Personnel**

Name	Current position	Time in current position	Previous or other current position	Time in previous or other current position
Anthony Edmonds	Investment Committee Member	5 years	Business Development Director, Apex New Zealand	8 months
Anthony Sowerby	Investment Committee Member	5 years	Head of Investment Management Oversight, FundRock NZ	3 years 6 months
Jason Choy	Investment Committee Member	2 years 8 months	Senior Portfolio Manager, FundRock NZ and InvestNow	2 years 10 months
Mike Heath	Investment Committee Member	5 years	General Manager, InvestNow	7 years

### **Further information**

You can also obtain this information, the PDS for the Foundation Series Funds, and some additional information from the offer register at <a href="https://disclose-register.companiesoffice.govt.nz">https://disclose-register.companiesoffice.govt.nz</a>.



#### **Notes**

- A combination of actual fund returns and market index returns have been used to determine the risk indicator as the fund has not been operating for the required five years. Market index returns have been used until 30 September 2020 and fund returns thereafter. The risk indicator may therefore provide a less reliable indicator of the fund's future volatility.
- 2. Underlying fund fees and expenses are reflected in the unit prices of the underlying funds that are used when calculating the unit price of the fund. Estimates of these fees and expenses have been made based on information provided by underlying fund managers of each underlying fund's actual costs as a percentage of the average net asset value that was charged, for each underlying fund's previous financial year.
- The bar chart shows fund returns after deducting fees and tax. Tax is deduced at the highest Prescribed Investor Rate of 28%.
  However, the market index returns are shown before deducting fees and tax.