

Fund Update

For the quarter ended 31 December 2023

- Foundation Series Funds
- Foundation Series Growth Fund

This fund update was first made publicly available on: 13 February 2024

What is the purpose of this update?

This document tells you how the Foundation Series Growth Fund has performed and what fees were charged. The document will help you to compare the fund with other funds. FundRock NZ Limited prepared this update in accordance with the Financial Markets Conduct Act 2013. This information is not audited and may be updated.

Description of this fund

Objective: To perform broadly in line with the return of its investment benchmark before fees and tax over the long-term.

Strategy: Aims for high long-run returns by investing in a diversified portfolio weighted towards growth assets but with some income asset exposure.

Total value of th	e fund	\$NZ 36,230,819
The date the fur	nd started	2 September 2020

What are the risks of investing?¹

Risk indicator for the Foundation Series Growth Fund.

\leftarrow	Potentially lower returns			Potentially higher returns		
1	2	3	4	5	6	7
$\langle \neg$	Lower risk				Highe	er risk 🖒

The risk indicator is rated from 1 (low) to 7 (high). The rating reflects how much the value of the fund's assets goes up and down. A higher risk generally means higher potential returns over time, but more ups and downs along the way.

To help you clarify your own attitude to risk, you can seek financial advice or work out your risk profile at www.sorted.org.nz

Note that even the lowest category does not mean a risk-free investment, and there are other risks that are not captured by this rating.

This risk indicator is not a guarantee of a fund's future performance. The risk indicator is based on the returns data for 5 years to 31 December 2023. While risk indicators are usually relatively stable, they do shift from time to time. The risk indicator will continue to be updated in future fund updates.

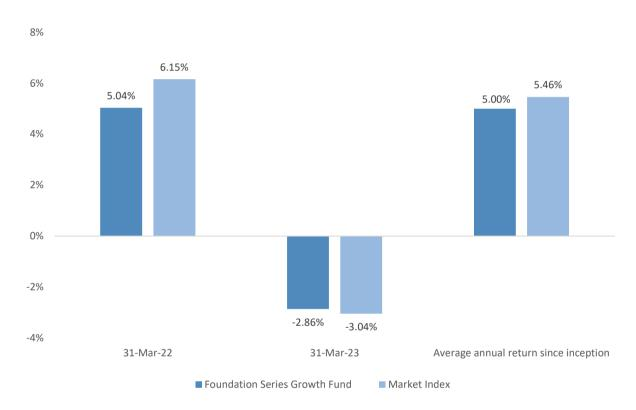
See the product disclosure statement (PDS) for more information about the risks associated with investing in this fund.

How has the fund performed?

	Past year
Annual return (after deductions for charges and tax)	13.14%
Annual return (after deductions for charges but before tax)	14.65%
Market index annual return (reflects no deduction for charges and tax)	14.43%

The market index return is the the weighted returns (before tax, fees and other expenses) of the fund's various benchmark asset class indices. This has been the market index since the inception of the fund. Additional information about the market index is available on the offer register at www.disclose-register.companiesoffice.govt.nz.

Annual Return Graph



This shows the return after fund charges and tax for each year ending 31 March since the fund started. The last bar shows the average annual return since the fund started, up to 31 December 2023.

Important: This does not tell you how the fund will perform in the future.

Returns in this update are after tax at the highest prescribed investor rate (PIR) of tax for an individual New Zealand resident. Your tax may be lower.

% of net asset value

0.13%

0.24%

What fees are investors charged?

Investors in the Foundation Series Growth Fund are charged fund charges. In the year to 31 March 2023 these were:

Total fund charges² 0.37%

Which are made up of:

Total manager and administration charges 0.37%

Including:

Other management and administration charges includes an estimate of the charges incurred in the underlying fund in which the fund invests. The estimate incorporates information provided by the underlying fund manager as well as information sourced from the underlying fund's disclosure documents.

Investors may also be charged individual action fees for specific actions or decisions (for example, for withdrawing from or switching funds). See the PDS - Diversified Funds on the offer register at www.disclose-register.companiesoffice.govt.nz for more information about those fees.

Example of how this applies to an investor

Manager's basic fee (including GST)

Other management and administration charges

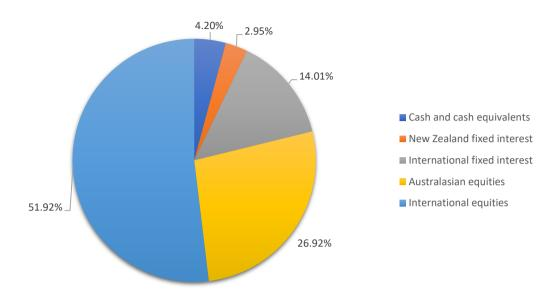
Small differences in fees and charges can have a big impact on your investment over the long term.

Anthony had \$10,000 in the fund at the start of the year and did not make any further contributions. At the end of the year, Anthony received a return after fund charges were deducted of \$1,465 (that is 14.65% of his initial \$10,000). This gives Anthony a total return after tax of \$1,314 for the year.

What does the fund invest in?

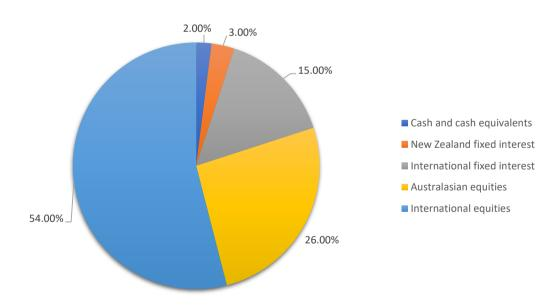
This shows the types of assets that the fund invests in.

Actual investment mix



The fund has foreign currency exposure and targets currency positions being fully hedged on international fixed interest assets and 50% hedged on international equity assets.

Target investment mix



Top 10 investments

	Name	% of Fund net assets	Туре	Country	Credit rating (if applicable)
1	Mercer MSCI Global Index Shares Fund	34.27%	International equities	NZ	N/A
2	Mercer NZ Shares Passive Fund	26.15%	Australasian equities	NZ	N/A
3	Mercer MSCI Hedged Global Index Shares	19.51%	International equities	NZ	N/A
4	Hunter Global Fixed Interest Fund	15.02%	International fixed interest	NZ	N/A
5	Mercer Macquarie NZ Fixed Interest Fund	3.02%	New Zealand fixed interest	NZ	N/A
6	Mercer Macquarie NZ Cash Fund	1.72%	Cash and cash equivalents	NZ	N/A
7	Cash at Bank (BNZ)	0.31%	Cash and cash equivalents	NZ	AA-

The top 10 investments make up 100.00% of the net asset value of the fund.

Key personnel

This shows the directors and employees who have the most influence on the investment decisions of the fund.

Name	Current position	Time in current position	Previous or other current position	Time in previous or other current position
Mike Heath	Investment Committee Member	3 years 9 months	General Manager, InvestNow	5 years 9 months
Anthony Edmonds	Investment Committee Member	3 years 9 months	Director, FundRock NZ and InvestNow	13 years 1 months
Anthony Sowerby	Investment Committee Member	3 years 9 months	Head of Investment Management Oversight, FundRock NZ	2 years 3 months
Jason Choy	Investment Committee Member	1 years 5 months	Senior Portfolio Manager, FundRock NZ and InvestNow	1 years 7 months

Further information

You can also obtain this information, the PDS - Diversified Funds for the Foundation Series Funds, and some additional information from the offer register at www.disclose-register.companiesoffice.govt.nz.

Notes

- 1 A combination of actual fund returns and market index returns have been used to determine the risk indicator as the fund has not been operating for the required five years. The risk indicator may therefore provide a less reliable indicator of the fund's future volatility. Market index returns have been used until 30 September 2020 and fund returns thereafter.
- 2 Underlying fund fees and expenses are reflected in the unit prices of the underlying funds that are used when calculating the unit price of the fund. Estimates of these fees and expenses have been made based on information provided by underlying fund managers of each underlying fund's actual costs as a percentage of the average net asset value that was charged, for each underlying fund's previous financial year.