



Fund Update

For the quarter ended 31 March 2025

- Stewart Investors (NZ) Managed Investment Scheme
- Stewart Investors Worldwide Leaders Sustainability Fund

This fund update was first made publicly available on: 01 May 2025

What is the purpose of this update?

This document tells you how the Stewart Investors Worldwide Leaders Sustainability Fund has performed and what fees were charged. The document will help you to compare the fund with other funds. FundRock NZ Limited prepared this update in accordance with the Financial Markets Conduct Act 2013. This information is not audited and may be updated.

Description of this fund

Objective: To achieve long-term capital appreciation by investing in companies which contribute to, and benefit from, sustainable development. The fund invests in larger capitalisation companies with a minimum investible market cap (free float) of US\$5 billion at the time of initial investment. The fund aims to exceed the MSCI All Country World Index (NZD) over rolling five-year periods before fees and taxes. The fund is actively managed, and the benchmark is not used to limit or constrain how the fund's portfolio is constructed.

Strategy: Aims to achieve its investment objective by investing in a diversified portfolio of equity or equity-related securities of larger capitalisation companies which are listed in, traded, or dealt on any of the regulated markets worldwide. The fund does not hedge currency risk.

Total value of the fund	\$125,895,178		
The date the fund started	2 September 2022		

What are the risks of investing? See note 1

Risk indicator for the Stewart Investors Worldwide Leaders Sustainability Fund.

← Potentially lower returns				Potentially higher returns \Rightarrow		
1	2	3	4	5	6	7
					gher risk ⇒	

The risk indicator is rated from 1 (low) to 7 (high). The rating reflects how much the value of the fund's assets goes up and down. A higher risk generally means higher potential returns over time, but more ups and downs along the way.

To help you clarify your own attitude to risk, you can seek financial advice or work out your risk profile at https://sorted.org.nz/.





Note that even the lowest category does not mean a risk-free investment, and there are other risks that are not captured by this rating.

This risk indicator is not a guarantee of a fund's future performance. The risk indicator is based on the returns data for 5 years to 31 Mar 2025. While risk indicators are usually relatively stable, they do shift from time to time. The risk indicator will continue to be updated in future fund updates.

See the product disclosure statement (PDS) for more information about the risks associated with investing in this fund.

How has the fund performed?

	Past year	
Annual return (after deductions for charges and tax)	12.17%	
Annual return (after deductions for charges but before tax)	13.51%	
Market index annual return (reflects no deduction for charges and tax)	13.23%	

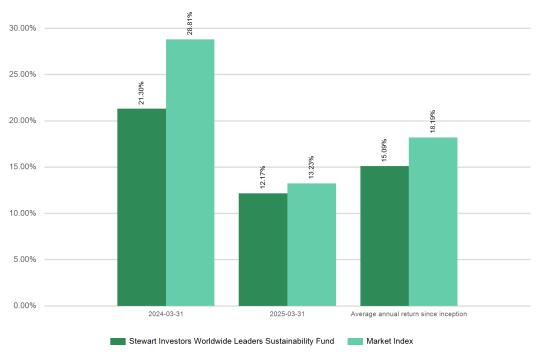
The market index return is MSCI ACWI Net Total Return Index (NZD). This has been the market index since the inception of the fund.

Additional information about the market index is available on the offer register at https://disclose-register.companiesoffice.govt.nz.





Annual Return Graph See note 2



This shows the return after fund charges and tax for each year ending 31 March since the fund started. The last bar shows the average annual return since the fund started, up to 31 March 2025.

Important: This does not tell you how the fund will perform in the future.

Returns in this update are after tax at the highest prescribed investor rate (PIR) of tax for an individual New Zealand resident. Your tax may be lower.

What fees are investors charged?

Investors in the Stewart Investors Worldwide Leaders Sustainability Fund are charged fund charges. In the year to 31 March 2024 these were:

	% of net asset value (inc. GST)
Total fund charges	0.64%
Which are made up of:	
Total manager and admin charges (inc. GST)	0.64%
Including:	
Manager's basic fee (inc. GST)	0.59%
Other management and administration charges	0.05%
Total performance-based fees	0.00%





Investors may also be charged individual action fees for specific actions or decisions (for example, for withdrawing from or switching funds). See the PDS for the Stewart Investors Worldwide Leaders Sustainability Fund on the offer register at https://disclose-register.companiesoffice.govt.nz for more information about those fees

Example of how this applies to an investor

Small differences in fees and charges can have a big impact on your investment over the long term.

Anthony had \$10,000 in the fund at the start of the year and did not make any further contributions. At the end of the year, Anthony received a return after fund charges were deducted of \$1,351 (that is 13.51% of his initial \$10,000). This gives Anthony a return after tax of \$1,217 for the year.

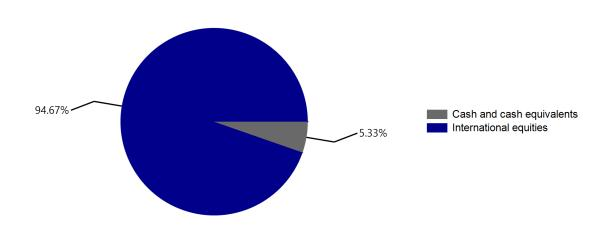




What does the fund invest in?

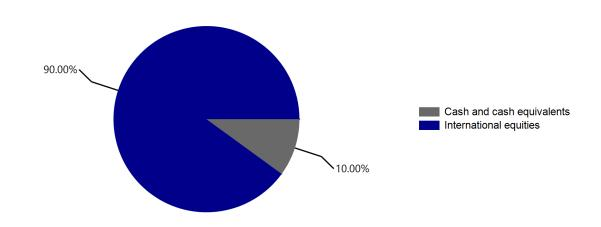
This shows the types of assets that the fund invests in.

Actual Investment Mix



Foreign currency was not hedged to New Zealand dollars as at 31 March 2025

Target Investment Mix



"International equities" includes Australasian equities.





Top 10 investments

	Asset Name	% of Fund net assets	Туре	Country	Credit Rating (if applicable)
1	Mahindra & Mahindra Limited	6.74%	International equities	IN	
2	Biomerieux Npv	6.18%	International equities	FR	
3	Fortinet Inc Com	5.88%	International equities	US	
4	Cash at Bank (BNZ)	5.33%	Cash and cash equivalents	NZ	AA-
5	Watsco Inc	5.09%	International equities	US	
6	Hdfc Bank Inr1	4.61%	International equities	IN	
7	Samsung Electronics Co Ltd	4.41%	International equities	KR	
8	Deutsche Post Ag	4.07%	International equities	DE	
9	Markel Corporation	3.90%	International equities	US	
10	Arista Networks Inc	3.76%	International equities	US	

The top 10 investments make up 49.97% of the net asset value of the fund.

Key Personnel

Name Current position		Time in current position	Previous or other current position	Time in previous or other current position
David Gait	Portfolio Manager/Investment Analyst	27 years 4 months		
Sashi Reddy	Portfolio Manager/Investment Analyst	17 years 5 months	Indian Equities Research Analyst	2 years

Further information

You can also obtain this information, the PDS for the Stewart Investors (NZ) Managed Investment Scheme, and some additional information from the offer register at https://disclose-register.companiesoffice.govt.nz.





Notes

- A combination of actual fund returns, and market index returns have been used to determine the risk indicator as the fund has not been operating for the required five years. Market index returns have been used until 30 September 2022 and fund returns thereafter. The risk indicator may therefore provide a less reliable indicator of the fund's future volatility.
- The bar chart shows fund returns after deducting fees and tax. Tax is deduced at the highest Prescribed Investor Rate of 28%. However, the market index returns are shown before deducting fees and tax.